

JR. I BED + I BATH + BALCONY SUITE 441 SF

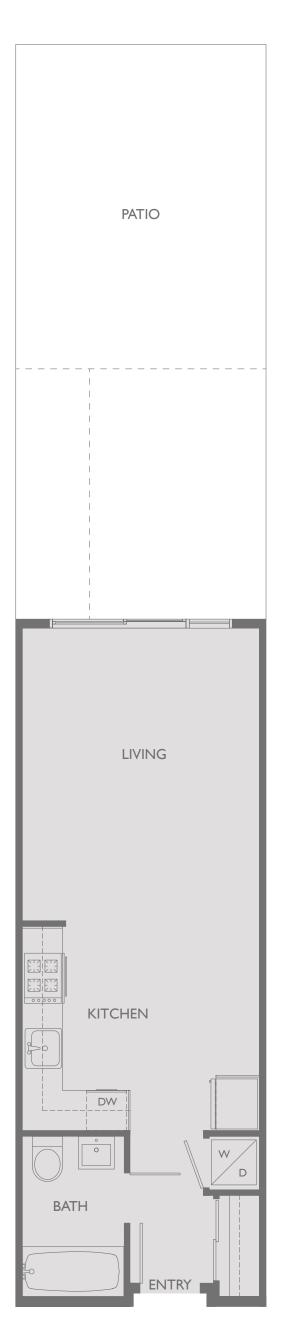








JR I BED + I BATH SUITE 441 SF PATIO 108-355 SF

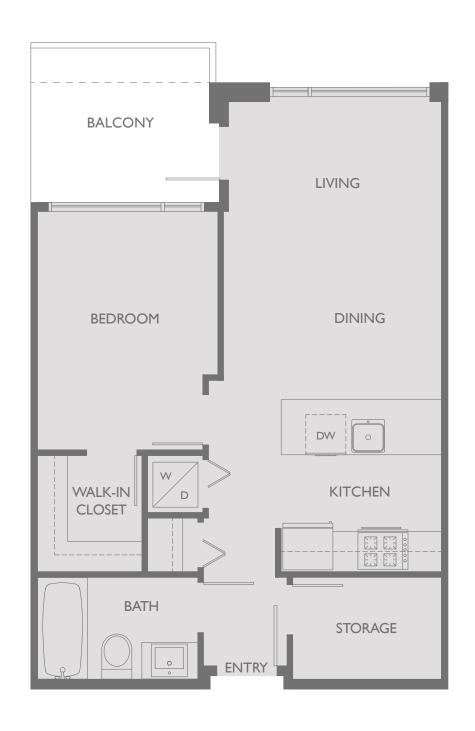








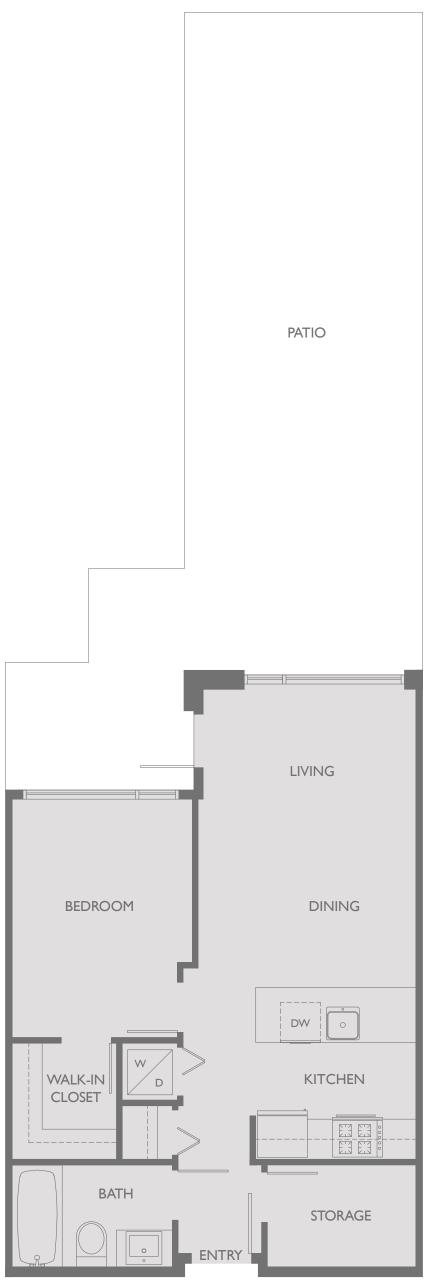
I BED + I BATH + FLEX + BALCONY SUITE 566-591 SF







SUITE 591 SF PATIO 440 SF

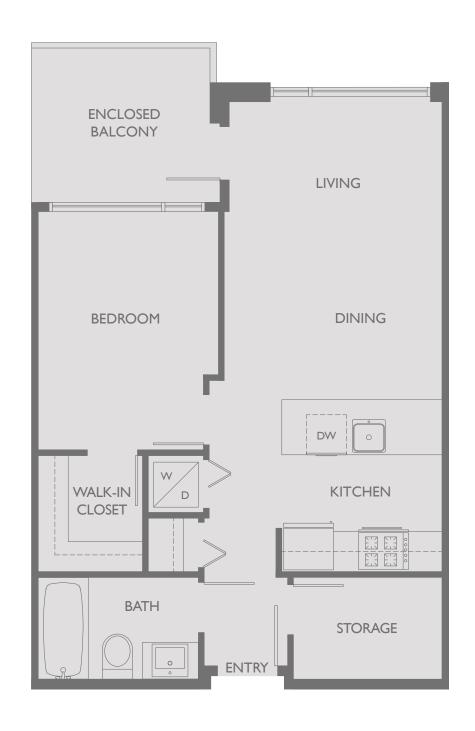








I BED + I BATH + FLEX + ENCLOSED BALCONY SUITE 636 SF







I BED + I BATH + FLEX + BALCONY SUITE 647 SF

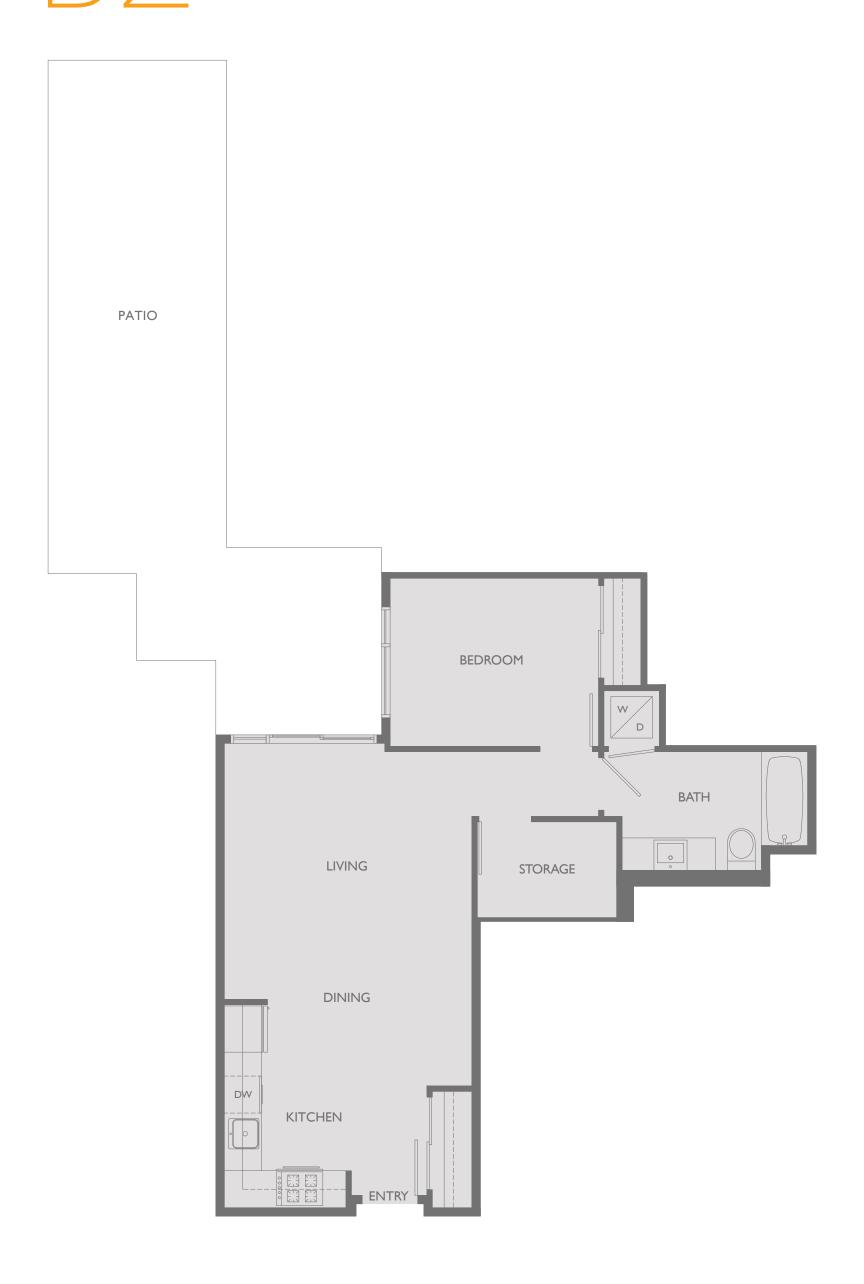






B2

I BED + I BATH + FLEX SUITE 647 SF PATIO 365 SF









2 BED + 2 BATH + BALCONY SUITE 768 SF

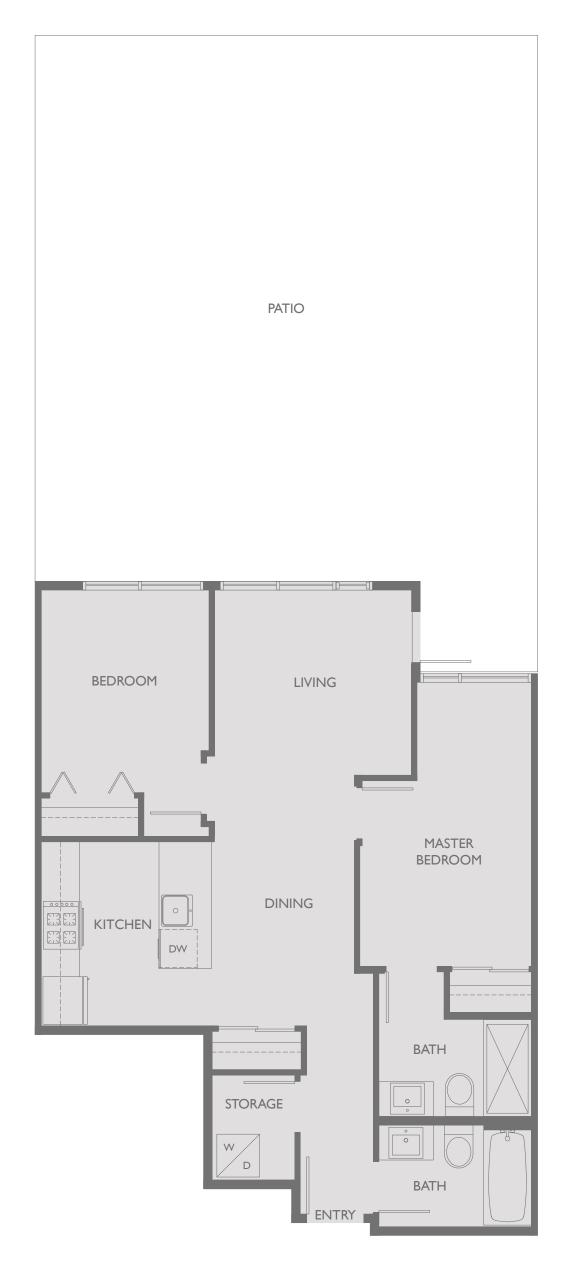




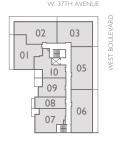
















2 BED + 2 BATH + FLEX + BALCONY SUITE 868 SF









2 BED + 2 BATH + FLEX + ENCLOSED BALCONY SUITE 939 SF









2 BED + 2 BATH + DEN SUITE 926 SF PATIO 250 SF









2 BED + 2 BATH + FLEX + BALCONY SUITE 837 SF







The developer reserves the right to substitute any material, fixture, appliance or finishing with an equivalent material, fixture, appliance or finishing at the developer's sole discretion. In our continuing effort to meet the challenge of product improvement, we reserve the right to modify or change plans, specifications, or prices without notice. Renderings are an artist's conception only and are intended as a general reference. All dimensions and sizes are approximate. As reverse plans occurrithroughout the project, please check architectural plans. Refer to disclosure statement for specific offering details. E. & O.E.



2 BED + 2 BATH + FLEX SUITE 837 SF PATIO 200 SF









2 BED + 2 BATH + FLEX + ENCLOSED BALCONY SUITE 95 I SF









2 BED + 2 BATH + FLEX + ENCLOSED BALCONY SUITE 1171 SF









2 BED + 2 BATH + FLEX SUITE 876 SF DECK 200 SF









2 BED + 2 BATH + DEN + FLEX SUITE I,016 SF DECK 364 SF









2 BED + 2 BATH + DEN + FLEX SUITE I,016 SF DECK 403 SF









2 BED + 2 BATH + FLEX + FAMILY SUITE 1,120 SF DECK 263-264 SF







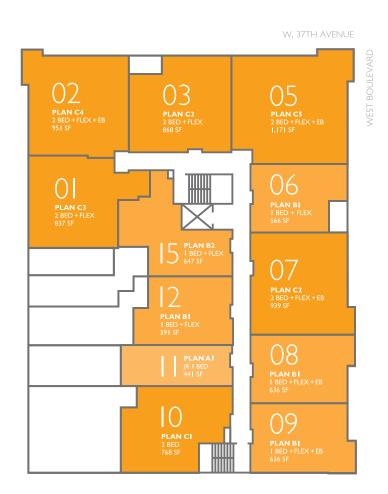
FLOOR KEYS

GROUND FLOOR

O6 PLAN C2A 2 BED + FLEX 926 SF O3 PLAN AI R I BED 441 SF O2 PLAN AI IF I BED 441 SF RETAIL SPACE

2ND FLOOR

W. 37TH AVENUE



3RD FLOOR

O2 PLAN C3 2 BED + FLEX + EB 951 SF O6 PLAN C3 2 BED + FLEX 866 SF O7 PLAN B1 1 BED + FLEX 591 SF O7 PLAN B1 1 BED + FLEX 591 SF O8 PLAN B1 1 BED + FLEX 591 SF O9 PLAN B1 1 BED + FLEX 593 SF O9 PLAN B1 1 BED + FLEX + EB 636 SF

4TH FLOOR

