



INDOOR SPACE
OUTDOOR SPACE
TOTAL SPACE

429 SQ FT 72-133 SQ FT 501-562 SQ FT



LEVEL 4-27







PATIO AT LEVEL 4





INDOOR SPACE

451 SQ FT 515-577 SQ FT















B1

1 BEDROOM + DEN

INDOOR SPACE
OUTDOOR SPACE

500 SQ FT 74 SQ FT 574 SQ FT













1 BEDROOM + DEN

INDOOR SPACE 534 SQ FT

608 SQ FT











B3

1 BEDROOM + DEN(ADP)

INDOOR SPACE 531 SQ FT
OUTDOOR SPACE 160 SQ FT
TOTAL SPACE 691 SQ FT













OUTDOOR SPACE

734 SQ FT 207-315 SQ FT 941-1049 SQ FT











C2

2 BEDROOM (ADP)*

INDOOR SPACE 735 SQ FT

OUTDOOR SPACE 160-562 SQ FT

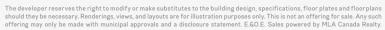
TOTAL SPACE 895-1297 SQ FT













$\bigcap 1$

2 BEDROOM + DEN

OUTDOOR SPACE


769 SQ FT 207-659 SQ FT 976-1428 SQ FT



\$ STRAND









D2

2 BEDROOM + DEN

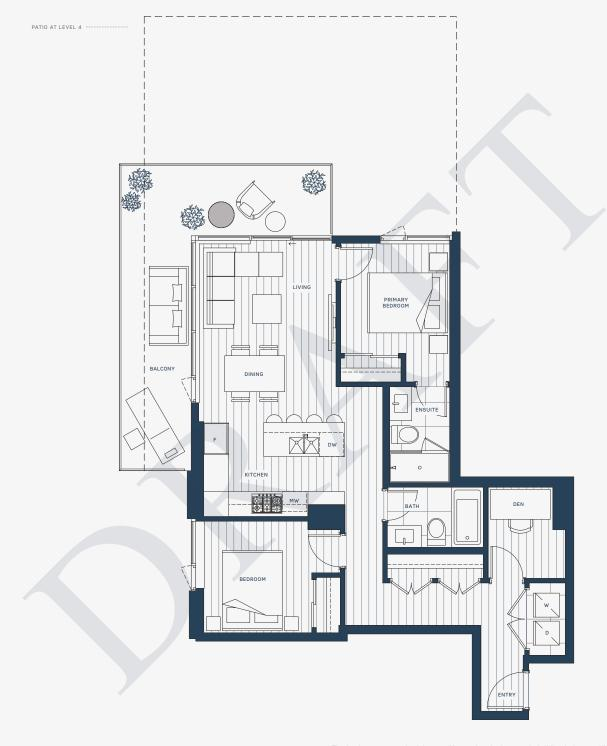
OUTDOOR SPACE

887 SQ FT 198-452 SQ FT 1085-1339 SQ FT















INDOOR SPACE
OUTDOOR SPACE
TOTAL SPACE

921 SQ FT 178-277 SQ FT 1099-1198 SQ FT







