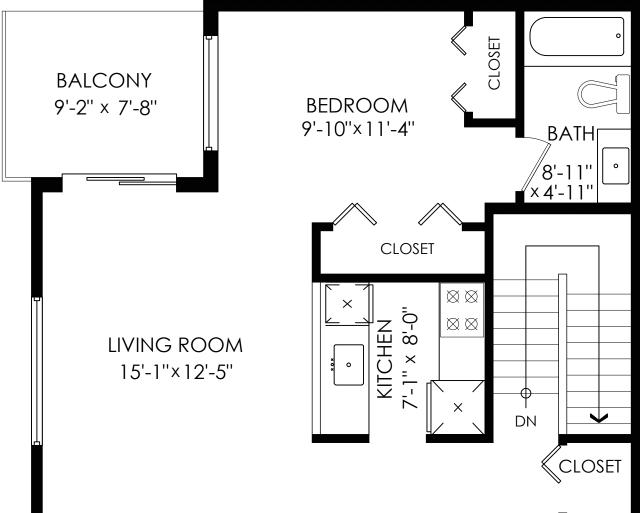
AXFORD REAL ESTATE & PROPERTY MANAGEMENT GROUP

#5-2120 Central Ave, Port Coquitlam



778-355-0116 info@theaxfords.com www.theaxfords.com

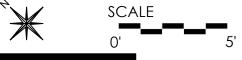


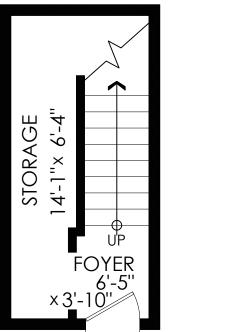
Main Floor: 624 sq.ft. Entry Floor: 111 sq.ft.

Total: 735 sq.ft.

Balcony: 70 sq.ft.

Total Extras: 70 sq.ft.





Entry Floor Plan

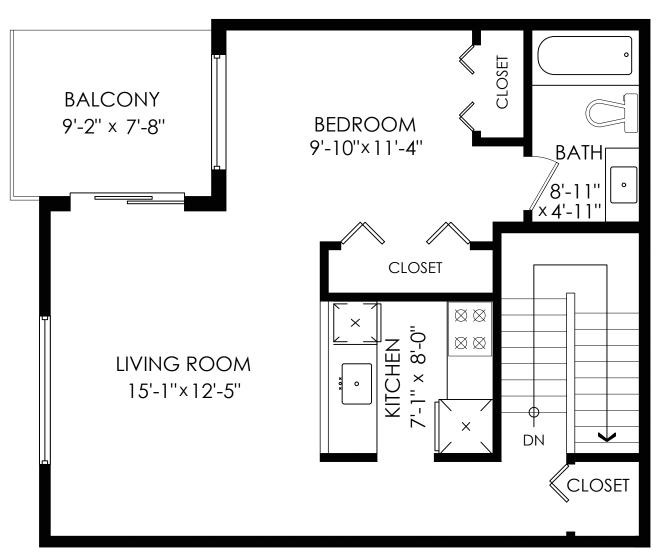
Floor Area: 111 sq.ft. Ceiling Height: 8'-0"

Main Floor Plan

Floor Area: 624 sq.ft. Ceiling Height: 8'-0"

Measuring, Scanning, Design & Permits | 604-876-3738

#5-2120 Central Ave, Port Coquitlam



Main Floor: 624 sq.ft.
Entry Floor: 111 sq.ft.

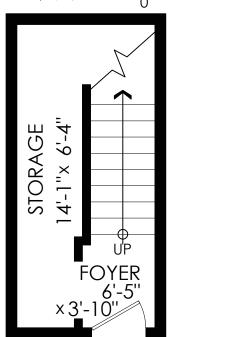
Total: 735 sq.ft.

Balcony:

Total Extras: 70 sq.ft.

70 sq.ft.





Entry Floor Plan

Floor Area: 111 sq.ft. Ceiling Height: 8'-0"

Main Floor Plan

Floor Area: 624 sq.ft. Ceiling Height: 8'-0"

Measuring, Scanning, Design & Permits | 604-876-3738



#5-2120 Central Ave, Port Coquitlam

INFO@COTALA.COM (604) 514-9589 WWW.COTALA.COM

Condos:

Total square footage is calculated to the middle of shared or adjoining walls and the outside of non-shared, exterior walls or common area walls. As the shared wall thickness is unknown, we assume a 12" fire wall and assign 6" to your unit for any wall that cannot be identified as exterior or hallway.

Room sizes are dimensioned to the inside of the walls. This is because you need to know what you can fit in that room. When you add up the total of the room sizes it will not equal the total square footage of the property. This method of adding up room sizes will not account for wall thickness, interior hallways, exterior wall thickness, closets and many other areas that are included is total saft.

Any space that is not suitable for year-round use or has a ceiling height of less than 4 feet will not be considered living space. An example of this includes a deck, garage or attic. If there isn't heat, insulation or room for an adult to stand, then it will not be included in the living space.

Cantilevered fireplaces, chimneys and plant windows are also not considered living space.

Included in the living space will be the measurements for stair treads for the floor they service as well as the space under the lowest floor's stairs.

Areas open to the floor below (also known as double height ceilings) are not considered living space because there is no floor.



Main Floor: 624 sq.ft. Entry Floor: 111 sq.ft.

Total: 735 sq.ft.

Balcony: 70 sq.ft.

Total Extras: 70 sq.ft.

FOYER 6'-5" × 3'-10"

STORAGE

Entry Floor Plan

Floor Area: 111 sq.ft. Ceiling Height: 8'-0"

Main Floor Plan

Floor Area: 624 sq.ft. Ceiling Height: 8'-0"