

# **Anthony Riglietti** 604-813-4686

anthony@findyourproperty.ca www.findyourproperty.ca

Oakwyn Realty Downtown Ltd.

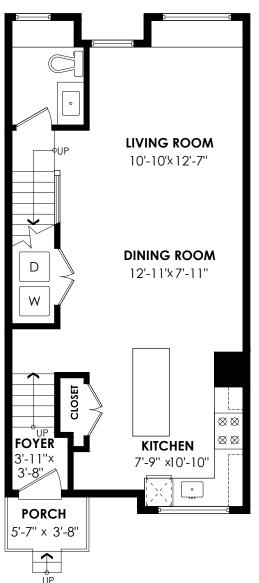
# 241-2060 Curling Road, North Vancouver

Main Floor: 564sq. ft. Porch: Upper Floor: 555 sq. ft. Terrace: Terrace Floor: 65 sq. ft. Total Extras: 504 sq. ft.

Total Livable: 1,184 sq. ft.

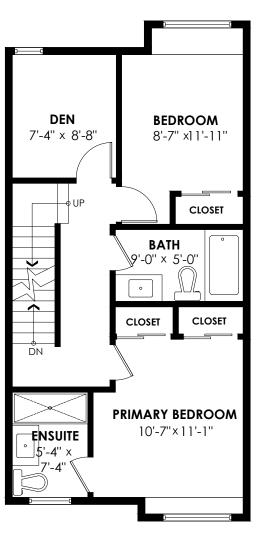
## Main Floor Plan

Floor Area: 564 sq.ft. Ceiling Height: 9'



### **Upper Floor Plan**

Floor Area: 555 sq.ft. Ceiling Height: 7'-11"

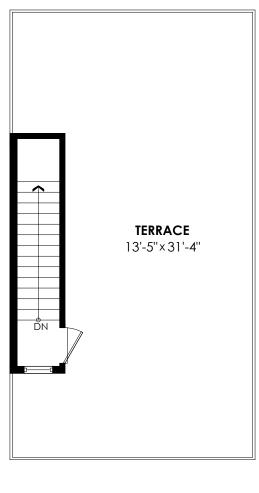


#### **Terrace Floor Plan**

23 sq. ft.

481 sq. ft.

Floor Area: 65 sq.ft. Ceiling Height: 8'







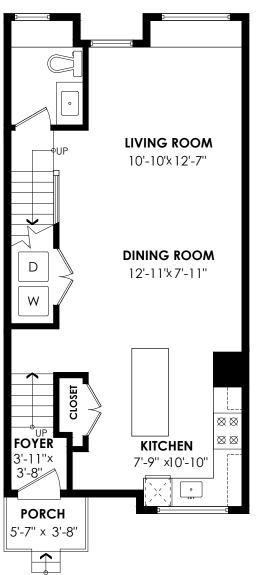
# 241-2060 Curling Road, North Vancouver

Main Floor: 564sq. ft. Porch: 23 sq. ft. Upper Floor: 555sq. ft. Terrace: 481 sq. ft. Total Extras: 504 sq. ft.

Total Livable: 1,184 sq. ft.

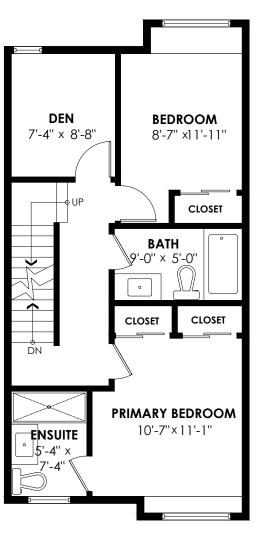
## **Main Floor Plan**

Floor Area: 564 sq.ft. Ceiling Height: 9'



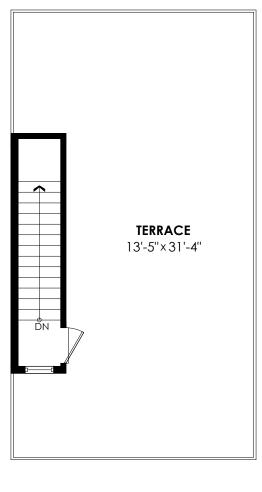
## **Upper Floor Plan**

Floor Area: 555 sq.ft. Ceiling Height: 7'-11"



#### **Terrace Floor Plan**

Floor Area: 65 sq.ft. Ceiling Height: 8'







**COTO** [Case 2] E&O Insured. For advertising purposes only. Not intended for architectural or construction use. Floorplan and measurements are approximate within +/- 2% tolerance.

# How Your Square Footage is Calculated

#### FOR ALL RESIDENTIAL HOMES

Any space that is not suitable for year-round use or has a ceiling height of less than 4 feet will not be included in the "TOTAL LIVABLE" square footage. This includes decks, garages or attics, and any space that does not have insulation or a source of heat. An area that is open to the floor below is not considered living space either. Areas occupied by stair treads are included in the "TOTAL LIVABLE" square footage.

#### FOR CONDOMINIUMS / APARTMENTS

Total square footage is calculated to the middle of shared or adjoining walls and the outside of non shared, exterior walls or common area walls. Since shared wall thickness is unknown, we assume a 12" fire wall and assign 6" for any wall that cannot be identified as exterior or hallway.

#### FOR DETACHED HOMES / TOWNHOMES

Total square footage is calculated to the outside of exterior walls.

#### FOR COMMERCIAL AND INDUSTRIAL

Square footage is based on interior measurements, not taken from original blueprints. Demising walls assumed to be 8.5". SQFT to BOMA Standard for retail ANSI/BOMA Z 65.5.5-2010: SQFT taken to center of demising walls and to exterior line of exterior walls (to the glass line of walls with 50% or more glass). Door setbacks included in SQFT.No common area or gross up (if any)accounted for in calculations.